HOW-TO ▼

FAMILY ▼

RECIPES ▼

AT HOME ▼

INSPIRE ▼

LOGIN


LOSE WEIGHT FAST

5 SIMPLE TIPS TO MAKE YOUR GORGEOUS FLOWERS LAST LONGER, ACCORDING TO A CELEBRITY FLORIST

HEALTH ▼

BEAUTY & STYLE ▼

Elizabeth Liew | Published June 20, 2019



Celebrity florist Saskia Havekes, the founder of boutique flower shop Grandiflora who has worked with VIP clients like Nicole Kidman and Cate Blanchett, was in town for the opening of Grandiflora's first overseas outlet at the all-new Culina at COMO Dempsey. We got her to show us some easy peasy ways to create a beautiful decor piece with fresh blooms (check out the

video below!). While doing so, she also shared with us some handy tips to lengthen the lifespan of your flowers.

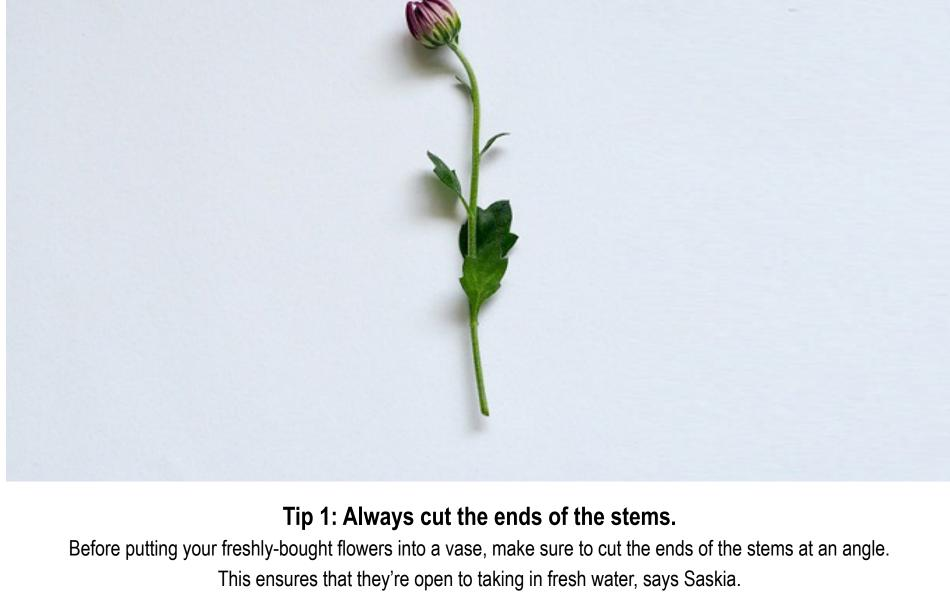
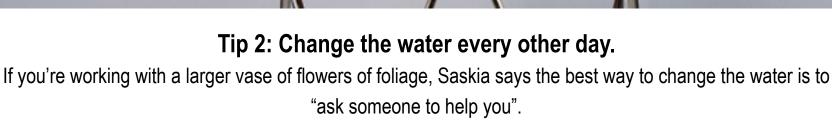


Photo: Pexels

And if you can, recut the stems each time you change the water, so they get another fresh burst of water.

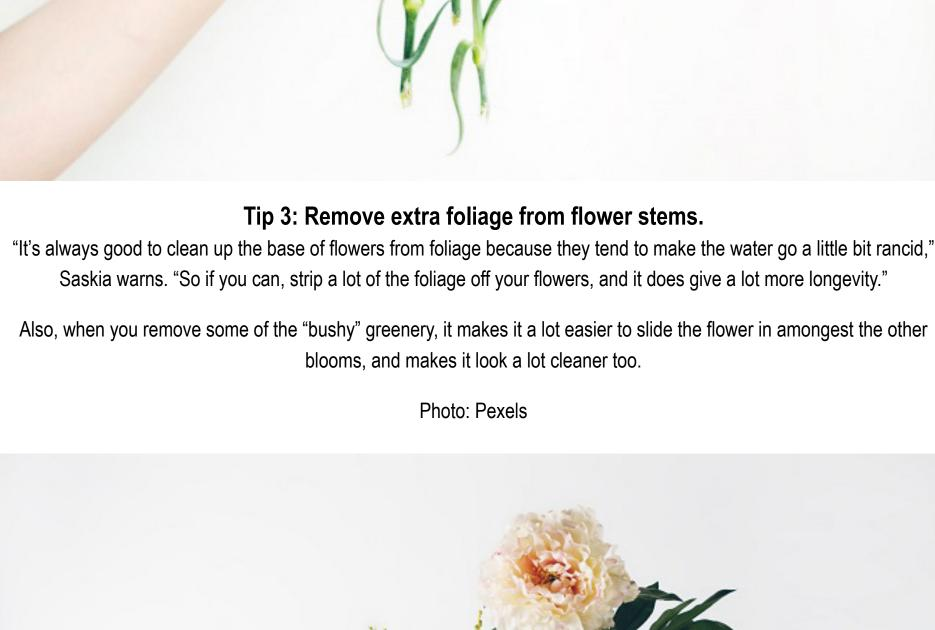
"You'll get a lot more longevity out of your flowers that way," she says.

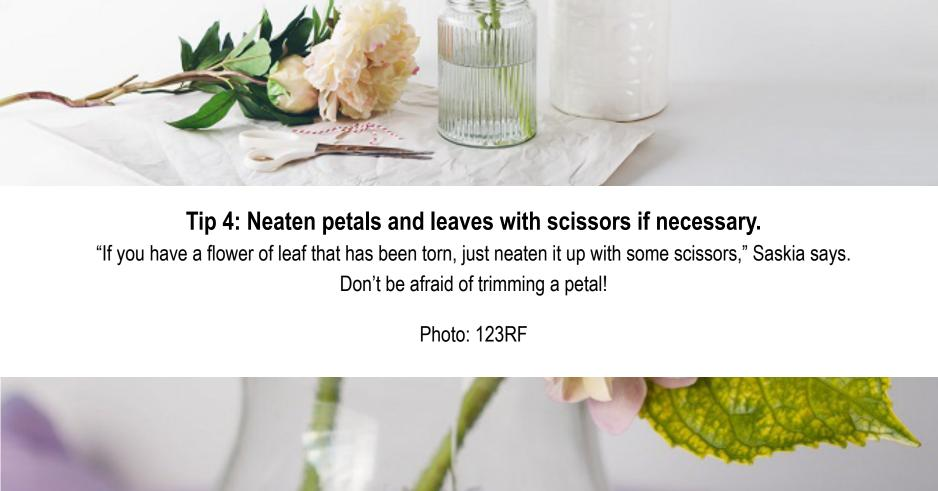


"Grab the flowers and lift them, while somebody takes the vase away, changes the water and brings it back.

Then, you squeeze the stems together and put them back into fresh water," she advises.

Photo: Pexels







Tip 5: Fill the vase with enough water. How do you know if you have enough water in a vase? "Put your finger down into the vase, and if you feel the water hit the top of your finger you know you've filled it high enough," say Saskia. This is especially useful if you're using an opaque vase.

where you can feel the stem hit the side of the vase. "But of course you need to make sure that it's got water, so once you've finished the arrangement

Also, when inserting flowers, Saskia recommends getting them in at an angle,